Cobra Medical Heavy Pattern Basin Mixer WT fixed spout 15mm CP

Range: Medical Heavy Pattern

Description: Heavy Pattern Medical elbow-action, wall-type mixer, chrome. Includes: 1/4

turn ceramic disc, 1/2 BSP male inlet, and aerated fixed straight outlet. Ideal for medical, kitchen and industrial installations. Care & Maintenace - Ensure your product does not come into contact with any lubricants during installation. Chrome plated, matte black and any colour finshes should be wiped with warm soapy water and a soft cloth or sponge. Rinse, then dry and buff with a dry soft cloth. Under no circumstances must any detergents containing hydrochloric acids or abrasives including cream cleansers be used. Do not use abrasive cleaning materials such as scourers. Should your product have an aerator at the water outlet, it should be checked and

cleaned regularly.

 Product Code:
 510-21/HP

 ERP Code:
 1033750000

 Barcode:
 6002194156888

Cobra PureShine, Cobra EcoMind, Cobra DefenZR, Cobra TeamAssist,

Features: Cobra LowPressure, 20 Year Warranty, JaswicApproved

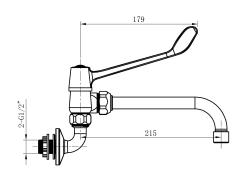
Dimensions: (I) 250mm x (w) 110mm x (h) 170mm

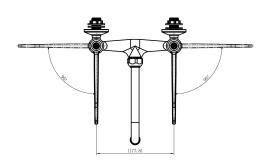
Package Weight: 1.81

Product

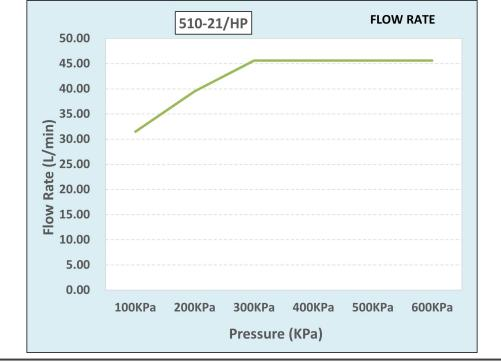
Product Images







Flow Chart

















Cobra TeamAssist

Cobra EcoMind

Cobra PureShine

Cobra DefenZR

Cobra LowPressure

20 Year Warranty

JaswicApproved