## **Grohe Cast swivel spout**

Range: Grohe

projection 177 mm, swivelling and lockable, laminar flow straightener 9 l/min, GROHE Long-Life finish **Description:** 

**Product Code: ERP Code:** G-13270000 4005176883149 Barcode:

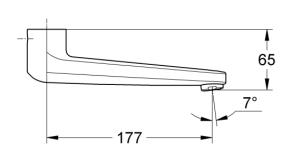
Product Features: 20 Year Warranty, GROHE Long-Life finish

(I) 220mm x (w) 75mm x (h) 50mm **Dimensions:** 

Package Weight: 0.91

## **Product Images**



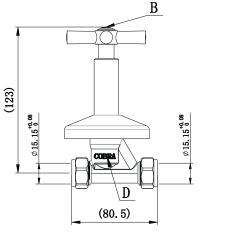


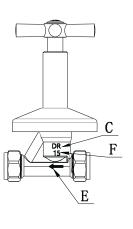
MOT











LO-238-15/NV

